



Compact Cup Championship

Technical File 2023

'Specific details are contained within the 'Compact Cup Championship Technical File'.

This file is to be used in conjunction with the 5.7: ENGINE regulations and is the definitive document in the comparison of <u>'standard engine parts'</u>. CCC 5.7.Engine



5.7 Engine

The only permitted engine for use in the Compact Cup Championship is the BMW M44B19 16v.









OEM Inlet cam showing 'cast in' ' \mathbf{E} ' (einlass/inlet) and other 'cast in' identification.

Inlet cam must be a genuine BMW OEM standard part. A pattern or reprofiled cam is NOT permitted.









OEM Exhaust cam showing 'cast in' 'A' (auspuffanlage/exhaust) and other 'cast in' identification.

Exhaust cam must be a genuine BMW OEM standard part. A pattern or reprofiled cam is NOT permitted.

























Combustion chamber showing OEM standard installation of valve seats.

OEM standard part or standard pattern valve seats <u>must</u> retain the original OEM standard part dimensions and seat angles.














Intake port showing OEM standard part machined area under valve seat & 'as cast' surface finish extending up to the machined area of port (typical).





Revised November 2022 v1



























Measuring 'as installed' head gasket thickness. Minimum 1.50mm (0.059")













Standard Part Crankshaft showing casting number and stroke (Hub 83.5)




Revised November 2022 v1
























Standard Part RHD Exhaust Manifold is mandatory







Standard Part Throttle Body showing casting numbers & butterfly linkage. All of which must remain unaltered.



Detail of throttle body spindle (primary)




Detail of throttle body spindle (secondary)





Detail of throttle body spindles & locked screw fittings.



Position of primary butterfly at W.O.T



Position of secondary butterfly at W.O.T. showing over Centre rotation. This positioning <u>must not</u> be adjusted from the Standard Part OEM setting.



Position of secondary butterfly at W.O.T. showing over Centre rotation.

This positioning <u>must not</u> be adjusted from the Standard Part OEM setting.







*1. Mechanical cam chain tensioner installed.










Deadstop tool







*4. Indicator positioned on Timing Disc according to deadstop readings.







NB. *The previous numerical sequence illustrates the sequential method of checking Compact Cup Championship cam timing.

This is the only method of camshaft checking/setting recognised with reference to the Compact Cup Championship Tech File.

The settings in *1.*2.*3.*4.*5.*6. and *7. <u>must</u> be synchronised to confirm the correct Compact Cup Championship cam timing.

This is the mandatory cam timing for the Compact Cup Championship.

NO OTHER CAM TIMING SETTINGS ARE PERMITTED





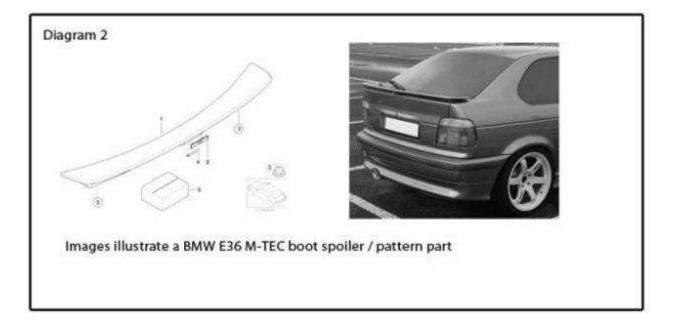


The fog lamp position on the O/S (RHD) of the bumper may be blanked.

The aperture must remain.

Some derivatives of the E36 Compact have the main air intake grill blanked from the rear of the bumper. It is therefore permissible to blank the main air grill from the rear of the bumper.

The aperture must remain.







47g (nominal)

Page 25 of 28

Revised November 2022 v1

Р	IS1	ГО	N	S
---	-----	----	---	---

Weight:

Material of piston:	Cast Aluminium
Diameter of Piston @ skirt:	84.985mm (nominal)
	OVERSIZE PISTONS NOT PERMITTED
Number and Thickness of Rings:	Top: 1.2mm, Second: 1.5mm, Oil: 2.0mm
Overall Piston Height:	54.00mm (nominal)
Weight:	321g (minimum)
<u>PISTON PIN</u>	
Diameter:	21.99mm
Length:	53.85mm (minimum)
Weight:	100g (minimum)
CONNECTING RODS	
Dowel Cap Type:	
Length Center to Center:	140mm (nominal)
Weight:	548g (minimum)
Crack Cap Type:	
Length Center to Center:	140mm (nominal)
Weight:	532g (minimum)
CYLINDER HEAD	
Overall Height:	139.00mm (minimum)
<u>VALVES</u>	
Inlet:	
Length:	105.90mm (nominal)
Diameter of head:	32.90mm (nominal)
Diameter of stem:	5.94mm (minimum)





Exhaust:		
Length:	105.47mm (nominal)	
Diameter of Head:	30.40mm (nominal)	
Diameter of stem:	5.94mm (minimum)	
Weight:	47g (nominal)	
Valve Seats:		
Inlet (Internal throat diameter):	28.00mm (nominal)	
Exhaust (Internal throat diameter):	24.70mm (nominal)	
Valve Seat Angles:	3 angle: 30°-45°-60°	
Valve Guide:		
Inlet Guide Length:	39.50mm (minimum)	
Exhaust Guide Length:	43.50mm (minimum)	
Valve Guide Material:	Brass	
<u>Camshafts:</u>		
Inlet: (Einlass)		
Base Circle Diameter. (BCD):	38mm (minimum)	
Total Lobe Height:	43.85mm (maximum)	
Lobe Width:	15mm (nominal)	
Exhaust: (Auspuffanlage)		
Base Circle Diameter. (BCD):	38mm (minimum)	
Total Lobe Height:	43.85mm (maximum)	
Lobe Width:	15mm (nominal)	

Tech File 2023





Page 27 of 28

Revised November 2022 v1

Crankshaft:

Stroke: (Hub) 83.5mm (nominal)

Main Bearing Journal Size:

Std: 60mm (nominal)

.25mm undersize: 59.75mm (nominal)

Rod End Journal Size:

Std: 45mm (nominal)

.25mm undersize: 44.75mm (nominal)

Throttle Body

Primary throttle diameter @ butterfly: 35.00mm (maximum)

Secondary throttle diameter @ butterfly: 54.00mm (maximum)

Head Gasket

It is not permitted to use a head gasket with an 'as installed' thickness of less than 1.50mm. (.059")

Internal Engine Cleaning

Other than the use of *'Super Finishing' and or polishing any method of cleaning internal engine components is permitted.

'Super Finishing' any engine or transmission component's is prohibited and non-compliant with the Compact Cup Championship rules.

Nomenclature:

The phrase(s) *'Super Finished/*Super Finishing' used within these regulations refers to the metal finishing enhancement process developed by the Chrysler Corporation in 1934.

The termology encompasses any of its applied forms: Chemically Assisted Surface Enhancement Isotropic Superfinishing, Vibratory Deburring, REM or indeed any process derived from the principal of 'Super Finished/Super Finishing' originally developed by the Chrysler Corporation in 1934.





Compact Gearbox

Model: Getrag S5D 250G

Ratios:

1st: 4.23:1 2nd: 2.52:1 3rd: 1.66:1 4th: 1.22:1 5th: 1.00:1

The following part numbers are the variations of gearboxes that have been available and or fitted during the production period to the BMW 318Ti:

2300.752.77.29 2300.143.44.15 2300.122.23.38 2300.122.22.71 2300.122.22.25 2300.122.19.75

These gearboxes were shared in production by the 316, 318 and Z3 both in E36 & E46 format and also some six cylinder models.

The gear ratios remained unchanged throughout the production of this gearbox irrespective of model or part number variance.

Any and all of the above listed gearboxes along with their individual internal upgrades are permissible for use in the Compact Cup Championship